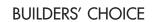


## $66 \times 41 \frac{1}{4} \times 23$ inches





# FEATURES ~~

- Ergonomic bathing well
- Sculpted armrests
- Pre-leveled wood base
- Slip resistant floor
- Premium cast acrylic surface
- Limited 10-year warranty



\* Note: Availability of individual models varies by Regional Servicing Plant. Please consult your price list and/or A/B model list for availability in your area.

### COLOR OPTIONS

Stock	Upgraded
White	Biscuit

# AVAILABLE SYSTEMS

## WHIRLPOOL

- Pneumatic on/off control
- 8 hydrotherapy jets
  - High-flow directional jets
  - Low-profile spinning micro-jets
- Whirlpool pump
- Safety suction system

## AIR BATH 😡

- Pneumatic on/off control
- Perimeter air system
- Single speed heated-air blower with purge and dry cycle



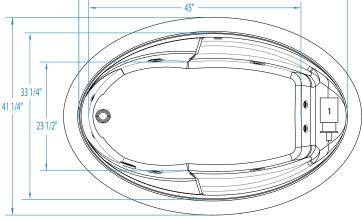
## **TECHNICAL SPECIFICATIONS**

Builders' Choice Series

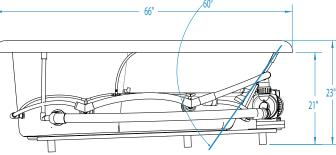
# **ARIEL II**

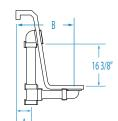
66 × 41 ¼ × 23 inches





- 56"





**FEATURES** Dimensional Tolerance ± 3/8". Dimensions needed for site preparation should be measured from the unit. Aquatic assumes no responsibility for preparatory work.

Type and Model #	Material	Jets	Pump	Heater	Controls	Drain	Pkg. Wt. Ibs
Soaker #3366420	Cast Acrylic	0	_	_	_	Universal	89
Whirlpool #3366421	Cast Acrylic	8	63 GPM	1.5 kW inline (optional)	Pneumatic	Universal	139
Air Bath #3366420A	Cast Acrylic	0	_	Inline	Pneumatic	Universal	119

DIMENSIONS inches

Width	<b>Depth</b>	<b>Height</b>	Skirt
Overall / Net	Overall / Net	Overall / Net	Height
66	41 1/4	23	_

·	Capacity to Overflow	Min. Operat- ing Capacity —	WIDTH @ centerline		DEPTH @	DEPTH @ centerline	
	gal	gal	Тор	Bottom	Тор	Bottom	
	75	47	56	45	33 ¼	23 <b>½</b>	

#### PLUMBING DIMENSIONS inches

А	В	Drain to Overflow	Drain Diameter / Clearance
2	8 <b>½</b>	16 <b>3⁄8</b>	2 / 1 1/4

NOTES:

1) Where applicable, utilize cut-out templates packed with unit for deck cutouts.

2) 16 x 16 minimum access required at pump/blower location(s).

#### ELECTRICAL DATA

Component	Specification	Requirement
Pump	5 AMP; 120 V	15 AMP; 120V, separate circuit; Class A GFCI
Optional Heater (whirlpool model)	1.5KW; 12 AMP; 120 V	15 AMP; 120V, separate circuit; Class A GFCI
Heated Blower	5 AMP; 120 V	15 AMP; 120V, separate circuit; Class A GFCI

Each air bath is equipped with an air heating system to raise the temperature of the air entering the bath. This air temperature will be lower than the bathing temperature of the water, but will help reduce rapid decrease in water temperature. In addition, the air coming from the air jets will feel cool against the skin. This system does not heat the water.

