Stainless Steel Pipe System Vic-Press[™] for Schedule 10S Type 316/316L Stainless Steel





The Victaulic® PFT510 tool is the only press tool approved for use on the Vic-Press™ for Schedule 10S System.

1.0 PRODUCT DESCRIPTION

Available Sizes:

• ½ - 2"/DN15 - DN50

Maximum Working Pressure:

- Accommodates pressures ranging from full vacuum (29.9 in Hg/760 mm Hg) up to 500 psi/3447 kPa
- Rated up to 300 psi when used with Schedule 5S pipe
- FM Approved to 300 psi/2068 kPa

Application:

- Joins ASTM A312 Schedule 10S Types 316/316L stainless steel pipe
- Recommended on services conveying water, hydrocarbons, water/hydrocarbon mixtures, air (wet/dry/with oil vapors), other gases, vegetable and mineral oils, as well as automotive fluids such as engine oil and transmission fluid within the temperature range of -30°F to +300°F/-34°C to +149°C, depending on service and seal material selected.

Pipe Materials:

Standard ASTM A312 Schedule 10S Types 316/316L stainless steel pipe

Codes and Requirements:

- Support hanger spacing correspond to ASME B31.1 Power Piping Code, ASME B31.3 Process Piping, and ASME B31.9 Building Services Piping Code.
- Meets ASME requirements and ratings for ANSI Class 150 systems for water, oil, gases and general chemical services
- Meets the requirements of ASME B31.1, B31.3 and B31.9 for Schedule 10S systems
- Request publications 18.16, 18.17 and 18.18 for details.

ALWAYS REFER TO ANY NOTIFICATIONS AT THE END OF THIS DOCUMENT REGARDING PRODUCT INSTALLATION, MAINTENANCE OR SUPPORT.

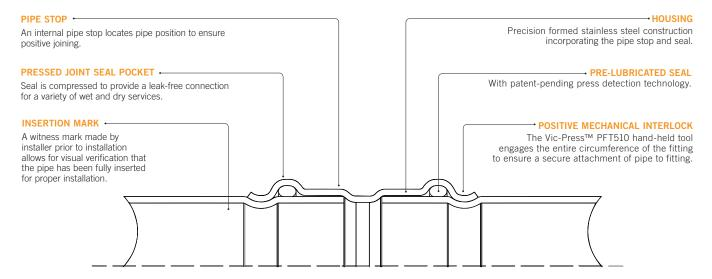
System No.	Location	Spec Section	Paragraph	
Submitted By	Date	Approved	Date	





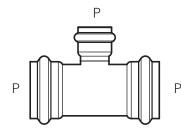
PRODUCT DESCRIPTION 1.1

Vic-Press™ Joining System for Schedule 10S Type 316/316L Stainless Steel Pipe



Dimensional Information

- Products in the Vic-PressTM for Schedule 10S system for Type 316/316L stainless steel have unique center-to-end or end-to-end dimensions which incorporate specific, "takeout" dimensions for easy fabrication calculations.
- Use of threaded products employing special features such as probes, escutcheon cups, etc., should be checked to be certain the thread standard and length of insertion are compatible with fitting dimensions.
- Failure to verify dimensional suitability in advance may result in difficulties in assembly.



End Type Code

P = Press

F = Female Thread

M = Male Thread

T = Plain End

L = Flanged

G = Grooved

EOB = End of Branch

W = Weld Ends

CERTIFICATION/LISTINGS







NOTES

- See publication 02.06: Victaulic Potable Water Approvals ANSI/NSF for potable water approvals if applicable.
- For complete information on Maritime approvals, visit https://www.victaulic.com/maritime-approvals/



3.0 SPECIFICATIONS - MATERIAL

Housing: Made from Type 316L stainless steel.

Threaded Outlets: Made from stainless steel bar, or stainless steel pipe conforming to ASTM A312, Type 316L.

Plain End or Grooved End Products: Stainless steel pipe conforming to ASTM A312, Type 316L.

Style P575 Flange Adapter: ANSI Class 150 or AS 2129 Table E, Type 316L raised face one-piece Type 316L stainless steel flange adapter.

Style P566 Van Stone Flange Adapter: ANSI Class 150 or AS 2129 Table E, carbon steel raised face slip on flange with Type 316 stainless steel stub end.

Style P574 Concentric Reducer: Reducer body made from Type 316 stainless steel, press ends made from Type 316L stainless steel.

Seal:

☐ Victaulic Grade "H" HNBR

HNBR (Two orange stripes color code). Temperature range -20°F to +210°F/-29°C to +98°C. May be specified for hot petroleum/ water mixtures, hyrdocarbons, air with oil vapors, vegetable and mineral oils, engine oil, transmission oil. UL Classified in accordance with ANSI/NSF 61 for cold +73°F/+23°C and hot +180°F/+82°C potable water service and ANSI/NSF 372.

Optional Seal: (specify choice1)

Victaulic Grade "E" EPDM

EPDM (Green stripe color code). Temperature range -30°F to +250°F/-34°C to +121°C. May be specified for hot water service, dilute acids, oil-free air, chemical services. UL Classified in accordance with ANSI/NSF 61 for cold +73°F/+23°C and hot +180°F/+82°C potable water service and ANSI/ NSF 372. **NOT COMPATIBLE FOR USE WITH PETROLEUM OR STEAM SERVICES.**

Victaulic Grade "O" Fluoroelastomer

Fluoroelastomer (Blue stripe color code). Temperature range +20°F to + 300°F/–7°C to +149°C. May be specified for many oxidizing acids, petroleum oils, halogenated hydrocarbons, lubricants, hydraulic fluids, organic liquids and air with hydrocarbons. **NOT COMPATIBLE FOR HOT WATER OR STEAM SERVICES.**

Others

For alternate gasket selection, reference <u>publication 05.01</u>: Victaulic Seal Selection Guide - Elastomeric Seal Construction.

Services listed are General Service Guidelines only. It should be noted that there are services for which these gaskets are not compatible. Reference should always be made to the latest Victaulic Seal Selection Guide for specific gasket service guidelines and for a listing of services which are not compatible.

NOTE

 Vic-Press™ for Schedule 10S seals are pre-lubricated to further simplify the installation process. To maintain the integrity of the lubrication, components are shipped in factory sealed bags and should remain bagged until ready for use. For more information regarding the lubricant used, please refer to publication 05.07.



4.0 DIMENSIONS

Standard Coupling

Style P507 (P x P)

Working Pressure: 500 psi/3447 kPa



Style P507

Slip Coupling

Style P508 (P x P)

Working Pressure: 500 psi/3447 kPa



Style P508

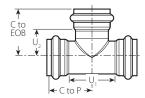
Size		Dime	Weight	
Nominal inches DN	Actual Outside Diameter inches mm	E to E inches mm	U Takeout inches mm	Approximate (Each) Ib kg
1/2	0.840	2.78	0.65	0.2
DN15	21.3	70.6	16.5	0.1
3/4	1.050	2.78	0.65	0.3
DN20	26.7	70.6	16.5	0.1
1	1.315	3.11	0.73	0.5
DN25	33.4	79.0	18.5	0.2
1 ½	1.900	3.48	0.72	0.7
DN40	48.3	88.4	18.3	0.3
2	2.375	3.96	0.71	1.0
DN50	60.3	100.6	18.0	0.5

Size		Dimer	Weight	
Nominal inches DN	Actual Outside Diameter inches mm	E to E inches mm	I Min. Tube Insert inches mm	Approximate (Each) Ib kg
1/2	0.840	3.79	1.06	0.3
DN15	21.3 1.050	96.3 3.92	26.9 1.06	0.1
DN20	26.7	99.6	26.9	0.2
1	1.315	4.55	1.19	0.7
DN25	33.4	115.6	30.2	0.3
1 1/2	1.900	5.33	1.38	1.1
DN40	48.3	135.4	35.1	0.5
2	2.375	6.18	1.63	1.6
DN50	60.3	157.1	41.4	0.7

Tee

Style P572 ($P \times P \times P$)

Working Pressure: 500 psi/3447 kPa



Style P572

Size		Dimensions				Weight
Nominal	Actual Outside Diameter	C to P	U ₁ Takeout	C to EOB	U ₂ Takeout	Approximate (Each)
inches	inches	inches	inches	inches	inches	lb
DN	mm	mm	mm	mm	mm	kg
½	0.840	1.71	1.29	1.91	0.84	0.4
DN15	21.3	43.4	32.8	48.5	21.3	0.2
³⁄ ₄	1.050	2.01	1.89	1.93	0.87	0.5
DN20	26.7	51.1	48.0	49.0	22.1	0.2
1	1.315	2.27	2.17	2.24	1.05	0.9
DN25	33.4	57.7	55.1	56.9	26.7	0.4
1½	1.900	2.72	2.68	2.74	1.37	1.5
DN40	48.3	69.1	68.1	69.6	34.8	0.7
2	2.375	3.21	3.17	3.36	1.73	2.1
DN50	60.3	81.5	80.5	85.3	43.9	1.0

