

# **SPECIFICATIONS**

#### TOPANGA™ 3 ½" SHOWERHEAD

#### Model

D460041

### Description

- Pressure Manifold™ & Air Injection Technology
- Brass ball joint with polymer shell
- · Optimizes water intensity even at low pressures
- With 40 easy clean jets
- Uses 40% less water than a standard showerhead flowing at 2.5 gpm
- · Maximum flow rate 1.5 gpm @ 80 psi

#### **Standards**



• UPC/cUPC

• Energy policy act of 1992

MEETS ASME A112.18.1M/A112.18.1

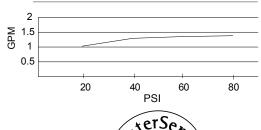
• ASME A112.18.1M/A112.18.1

## Warranty

Danze products are covered by a manufacturer's limited "lifetime" warranty for manufacturing defects.





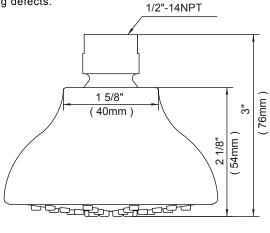


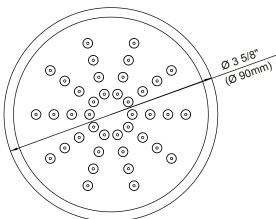




#### **Finishes Available**

- Chrome
- · Other: Refer to Price List for additional finish





Submittal Information:	
Job Name:	Location:
Contractor:	Contact #: