

D500033T D500533T D510433T

# **SPECIFICATIONS**

REEF™ TRIM ONLY SINGLE HANDLE PRESSURE BALANCE TUB & SHOWER FAUCET

20

40

PSI

60

Flow Rate

2.5

2

## Model

D500033T (Tub & Shower trim) D500533T (Shower only trim) D510433T(Valve only trim)

### Description

- 4" square showerhead D460049
- 2.5gpm (9.5L/min) maximum flow rate @ 80 psi
- 6" brass showerarm
- · Metal lever handle
- Diverter on spout
- Use with valve: D1120 series (w/ stops) or D1150 series (w/o stops) or D1125 series (w/ stops) or D1155 series (w/o stops)

#### **Standards**



• UPC/cUPC



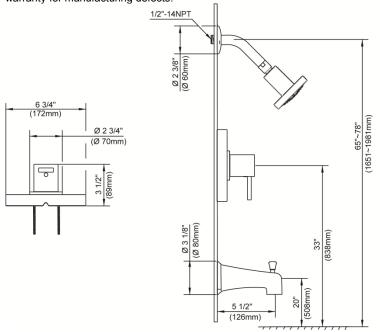
ASME A112.18.1M/ A112.18.1




 ADA Accessibility Guidelines for Buildings and Facilities -309.4 Operation for Operable Parts

## Warranty

Danze products are covered by a manufacturer's limited "lifetime" warranty for manufacturing defects.



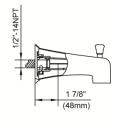


### **Finishes Available**

- Chrome
- Other: Refer to Price List for additional finish

D510433T





Submittal Information:	
Job Name:	Location:
Contractor:	Contact #: