

Features

- Catalyzed conversion varnish provides a durable moisture-resistant finish.
- Furniture-style inset construction for doors and drawers.
- One door and one left offset drawer front containing two internal drawers.
- Three-way adjustable slow-close door hinges with 110-degree opening capability for easy cabinet access.
- Optional drawer organizer (sold separately).
- Coordinates with other products in the Jute[™] collection.
- Wall-hung design offers a clean, streamlined look.
- Full-extension 18" depth drawers with slow-close under-mount slides for smooth opening.
- Solid wood drawers with dovetail construction.
- Door and drawer pulls are sold separately.

Material

Solid wood and veneers.

Recommended Accessories

2796

2779

K- 5456 Bathroom Vanity Top

K- 5422 Bathroom Vanity Top

K- 5437 Bathroom Vanity Top

K- 99686 Knob

K- 99689 Handle

Optional Accessories

99680

99679

K- 99665 Framed Mirror

K- 99681 Side Mount Electrical Outlets

K- 99682 General Storage

K- 99683 Makeup Storage

K- 99684 Drawer Dividers

K- 99672 Two-Drawer Bridge

K- 99668 Lap Drawer

K- 99676 Filler Strip

K- 99001 Mirrored Cabinet

K- 99007 Mirrored Cabinet

K- 99009 Mirrored Cabinet

99662

99678



Codes/Standards

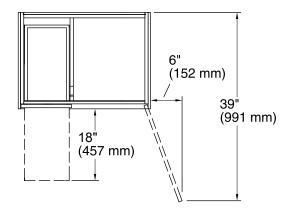
CARB P2

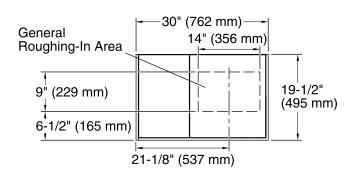
KOHLER® One-Year Limited Warranty

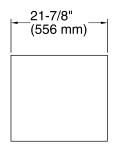
See website for detailed warranty information.











Technical Information

All product dimensions are nominal. Vanity type: Wall-mount

Notes

Install this product according to the installation guide.

Decorative cabinet hardware is not supplied. Refer to the KOHLER bath accessories line for recommended cabinet hardware to complement your vanity.

Select the type of fastener based upon the wall material. Two 500 lb (227 kg) minimum load bearing fasteners are recommended.

