

# Residential Atmospheric Vent High Input Gas Water Heater



Photo is of RG255H6N

#### The Atmospheric Vent High Input Models Feature:

- Bradford White ICON System®\*—Intelligent gas control with proven millivolt powered technology and built-in piezo igniter. A standard, off-the-shelf thermopile converts heat energy from the pilot flame into electrical energy to operate the gas valve and microprocessor. No need for external electricity.
  - Enhanced Performance Proprietary algorithms provide enhanced First Hour Rating and tighter temperature differential.
  - Advanced Temperature Control System Microprocessor controls burner operation for consistent and accurate water temperature levels up to 160°F (71°C).
  - Intelligent Diagnostics Exclusive multicolor LED light indicates operation status/service required.
- Factory-Installed Hydrojet® Total Performance System—Sediment reducing device that also increases first hour rating of hot water while minimizing temperature build-up in tank.
- Vitraglas® Lining with Microban®—An exclusively engineered enamel formula that provides superior tank protection from the corrosive effects of water; and with Microban® antimicrobial product protection to help prevent the growth of bacteria, mold and mildew on the surface of the tank lining.
- Side Connections 3/4" (19mm) NPT tappings that allow easy connections for space heating applications (potable water only).
- Insulation System Non-CFC foam covers the sides and top of the tank, reducing heat loss. This results in less energy consumption, improved efficiencies, and jacket rigidity.
- Pedestal Base (except RG2100H6N).
- Water Connections Factory-installed true dielectric fittings extend water heater life and simplify water line connections.
- Hand Hole Cleanout—Allows inspection of tank interior and facilitates the removal of sediment deposits (RG2100H6N models only).
- Protective Anode Rod Provides added protection against corrosion for long-term, trouble-free service.
- 4" (107mm) "Snap Lock" Draft Diverter.
- T&P Relief Valve Installed.
- Low Restrictive Brass Drain Valve—Durable tamper proof design.
- Thermostatic Mixing Valve (ASSE Approved)—Included with RG255H6N
- NOx Emissions Less than 40 ng/J.

FEATURING: =





\*May vary by region











6 or 10-Year Limited Tank Warranties / 6-Year Limited Warranty on Component Parts.

For more information on warranty, please visit www.bradfordwhite.com For products installed in USA, Canada, and Puerto Rico. Some states do not allow limitations on warranties. See complete copy of the warranty included with the heater.

Microban® antimicrobial product protection helps prevent the growth of bacteria, mold and mildew that may affect the product. The built-in antimicrobial properties do not protect users or others from disease-causing organisms. Microban® is a registered trademark of Microban Products Company.

## Residential Atmospheric Vent High Input Gas Water Heater

### **High Input Models**

NATURAL GAS AND LIQUID PROPANE GAS

Meet or exceed ASHRAE 90.1b (current standard) C.E.C. Listed Recovery efficiency ranging up to 80%

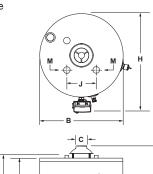
NATURAL GAS AND LIQUID PROPANE GAS											necovery emiciency ranging up to 60 %									
Model Number	Nominal Gal. Capacity		DOE Rated			First		Recovery at 90°F Rise*				Model Number	Nominal Liter Capacity	DOE Rated			First			overy at C Rise*
	U.S. Gal.	lmp. Gal.	Storage Volume (Gal.)	BTU/Hr. Input	LP BTU/Hr. Input	Hour Rating (Gal.)	Uniform Energy Factor	U.S. GPH	lmp. GPH	LP U.S. GPH	LP Imp. GPH			Storage Volume (Liters)	kW Input	LP kW Input	Hour Rating (Liters)	Uniform Energy Factor	Liters/ Hour	LP Liters/ Hour
RG250H6N	48	40	46	65,000	65,000	106	0.63	70	35	70	35	RG250H6N	182	174	19.0	17.9	401	0.63	265	265
RG255H6N	55	46	55	78,000	78,000	117	0.61	84	70	84	70	RG255H6N	208	208	22.9	22.3	443	0.61	318	318
RG275H6N	75	63	72	76,000	76,000	135	0.59	82	68	82	68	RG275H6N	284	273	22.3	22.3	477	0.59	310	310
RG2100H6N	100	83	95	80,000	80,000	157	0.57	85	71	85	71	RG2100H6N	379	360	23.4	23.4	519	0.57	322	322
Model Number	A Floor to Flue Conn. in.		B Jacket Dia. in.	C Vent Size in.	D Floor to T&P Conn. in.	E Floor to Gas Conn. in.	Top	of ter	G Floor Wat Con in	r to er n.	H Depth in.	J C/L of Water Conn. in.	K Floor to Space Heatin Inlet in.	g Space	L oor to Heating utlet in.	M Wate Conn NPT in.	er Sp n. Hea Conr	ating (	S Gas Conn. Size in.	Approx. Shipping Weight Ibs.
RG250H6N	60 <sup>1</sup>	/8	22	4	4915/16	13	56 <sup>4</sup>	5/8	573	3/8	25 <sup>1</sup> / <sub>2</sub>	11	137/16	49	) <sup>15</sup> / <sub>16</sub>	3/4	:	3/4	1/2	189
RG255H6N	581	/2	24	4	481/8	131/8	54	3/4	56¹	1/2	271/4	8	131/2	4	81/8	3/4		3/4	1/2	210
RG275H6N	625	/8	26	4	51 <sup>7</sup> /8	15	59	5/8	601	/16	291/4	11	16 5/8	5	17/8	1	:	3/4	1/2	240
RG2100H6N	711	/2	281/4	4	595/16	15 <sup>3</sup> / <sub>16</sub>	65 5	/16	66	1/2	31 3/4	16	17 5/8	5	05/8	11/4	- 1	3/4	1/2	413

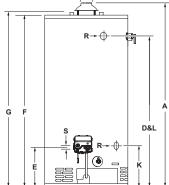
Model Number	A Floor to Flue Conn. mm.	B Jacket Dia. mm.	C Vent Size mm.	D Floor to T&P Conn. mm.	E Floor to Gas Conn. mm.	F Floor to Top of Heater mm.	G Floor to Water Conn. mm.	H Depth mm.	J C/L of Water Conn. mm.	K Floor to Space Heating Inlet mm.	L Floor to Space Heating Outlet mm.	M Water Conn. NPT mm.	R Space Heating Conn. Size mm.	S Gas Conn. Size mm.	Approx. Shipping Weight kg.
RG250H6N	1527	559	102	1268	330	1438	1457	648	279	341	1268	19	19	13	86
RG255H6N	1486	607	102	1222	333	1391	1435	657	203	343	1222	19	19	13	95
RG275H6N	1591	660	102	1318	381	1514	1526	743	279	422	1318	25	19	13	109
RG2100H6N	1816	718	102	1507	389	1659	1689	806	406	448	1286	32	19	13	187

Propane models feature a Titanium Stainless Steel propane burner. For Propane (LP) models change suffix "N" to "X".

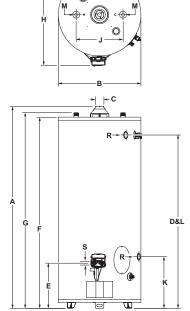
For 10 year models, change suffix from "6" to "10" (Not available on RG255H6N).

\* Based on manufacturer's rated recovery efficiency. Uniform Energy Factor and First Hour Rating is based on the latest AHRI directory listings.





RG250H6N / RG255H6N / RG275H6N



RG2100H6N

General:

### Meets NAECA or EPACT Requirements, as applicable.

All gas water heaters are certified at 300 PSI test pressure (2068 kPa) and 150 PSI working pressure (1034 kPa). All gas connections are 1/2" (13mm). All models design-certified by CSA International (formerly AGA/CGA), ANSI Z21.10.3 and peak performance rated (except RG250H6N = ANSI Z21.10.1).

Dimensions and specifications subject to change without notice in accordance with our policy of continuous product improvement.

Suitable for Water (Potable) Heating and Space Heating. Toxic chemicals, such as those used for boiler treatment, shall NEVER be introduced into this system. This unit may NEVER be connected to any existing heating system or component(s) previously used with a non-potable water heating appliance.

- BRADFORD WHITE IS -



Sales: 800-523-2931 ■ Fax 215-641-1612

24/7 Technical Support: 800-334-3393 

Email techserv@bradfordwhite.com

Products made by Bradford White are manufactured in the United States using the finest raw materials and components from around the world.