48 x 34 x 6 (1220 x 865 x 150) • Fax on Demand #2104



FEATURES

- Shower pan
- Slip-resistant, textured bottom
- Extended tiling flange (3T)
- Enhanced front profile
- Available in White only
- Patented design features:
 - corner drainage channels
 - step-design finishing guides
 - extended nailing flange
- Center drain
- Composite surface
- 3-year limited warranty

AQUATIC ADVANTAGE

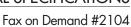
- National distribution
- 5 manufacturing facilities
- Private fleet
- Centralized customer service
- Field support
- 24-hour fax-on-demand

COLOR & TRIM OPTIONS

Stock	Premium
Almond Biscuit Bone Linen Sterling Silver White	Black Mexican Sand Sand Bar





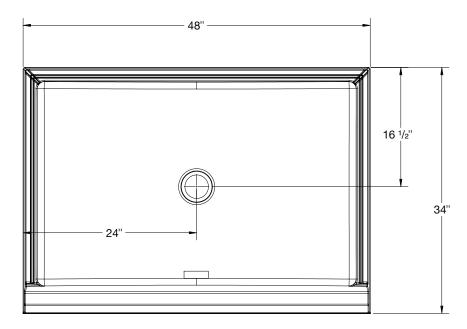





4834CPAN

 $48 \times 34 \times 6 (1220 \times 865 \times 150)$ inches (mm)







FEATURES | Ibs (kg) Dimensional Tolerance ± %". Dimensions needed for site preparation should be measured from the unit. Aquatic assumes no responsibility for preparatory work.

Model #	Material	Drain	Net Wt.	Pkg. Wt.
Shower Pan #4834CPAN	Composite	Center	41 (19)	46 (21)

DIMENSIONS

Specifications	inches (mm)
Width: Overall / Net	48 (1220)
Depth: Overall / Net	34 (865)
Height: Overall / Net	7 (180) / 6 (150)
Enclosure Opening	-
Skirt Height	6 (150)
Drain Rough-In (from Back Wall)	16 ½ (420)
Drain Rough-In (from Side Wall)	24 (610)
Drain: Diameter / Clearance	3 1/4 (85) / 3/8 (10)

FRAMING DIMENSIONS inches (mm)

Туре	D Depth	W Width	H Height	Α	В	С
Alcove	34 (865)	48 (1220)	-	Box Out	24 (610)	16 ½ (420)

