# **KOHLER**<sub>®</sub>

#### Features

- Dual lumbar supports two-person bathing by offering comfort at both ends.
- Center drain.
- Slotted overflow allows for deep soaking.
- Bask<sup>®</sup> heated surface creates spa-like relaxation with soothing warmth on your back, shoulders, and neck.
- Wide ledge on one side is ideal for deck-mount faucet and/or handshower.

#### Material

Acrylic

#### Hydrotherapy

- 118-122 BubbleMassage<sup>™</sup> airjets. 18 levels of massage intensity.
- Variable-speed pump for adjusting hydromassage intensity.
- Automatic purge cycles remove residual water from air channels after use.
- Lighted keypad control.

#### Installation

Freestanding

#### **Required Accessories**

K- 7271 Brass Slotted Overflow Bath Drain or

K- 7272 PVC Slotted Overflow Bath Drain

#### **Recommended Accessories**

K- 24916 Wireless Music Kit





#### **Codes/Standards**

ASME A112.19.7/CSA B45.10 CSA B45.5/IAPMO Z124 UL 1795 Greenguard UL 2818 - Gold CARB P2

#### KOHLER® One-Year Limited Warranty

See website for detailed warranty information.

#### Available Color/Finishes

Color tiles intended for reference only.

#### Color Code Description

0	White
•	

- 96 Biscuit
- 47 Almond
- NY Dune
- G9 Sandbar



### **Underscore**®

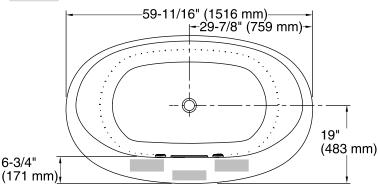
5' BubbleMassage™ Bath **K-5702-GW** 

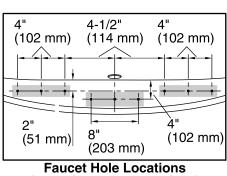
## **KOHLER**<sub>®</sub>

### **Underscore**<sup>®</sup>

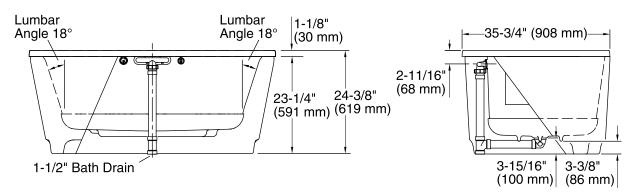
5' BubbleMassage™ Bath **K-5702-GW** 

No change in measurements if connected with drain illustrated. (K-7272) Faucet area.





(For KOHLER® Brand Only)



#### **Required Electrical Service**

One dedicated circuit required, protected with Class A Ground-Fault Circuit-Interrupter (GFCI) or Residual Current Device (RCD).

Blower, Heated 120 V, 15 A, 60 Hz Surface:

#### **Technical Information**

All product dimensions are nominal.

Installation:	Freestanding	
Drain location:	Center	
Basin area, bottom:	43" x 25-5/8" (1093 mm x 651 mm)	
Basin area, top:	55-9/16" x 28-3/8" (1411 mm x 720 mm)	
Weight:	100 lbs (45.4 kg)	
Minimum floor load:	45.4 lbs/ft² (221.7 kg/m²)	
Water depth:	16-5/16" (415 mm)	
Water capacity:	72.017 gal (272.6 L)	
Template:	Footprint, 1265462, not required, not included	
Electrical component rating:	Blower: 120 V, 10 A, 60 Hz, 300 W Heated Surface: 120 V, 0.5 A, 60 Hz, 65 W	

#### Notes

Measure your actual product for rough-in details. Install this product according to the installation instructions.

The hot water supply should be 70% of the capacity of the bath or greater. Installations will vary.

Remote blower installation is required. Relocation kit is included.

