

Features

- Under-mount
- Integral lumbar support and armrests for comfort.
- End drain

Material

- Acrylic
- Acrylic

Installation

• Drop-in or under-mount.

Recommended Accessories

K- 24916 Wireless Music Kit







Codes/Standards

CSA B45.5/IAPMO Z124 Greenguard UL 2818 - Gold

KOHLER® One-Year Limited Warranty

See website for detailed warranty information.

Available Color/Finishes

Color tiles intended for reference only.

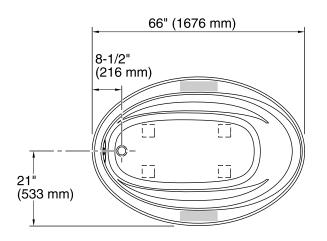
Color Code Description

- 0 White
- 96 Biscuit
- 47 Almond

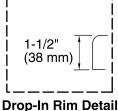


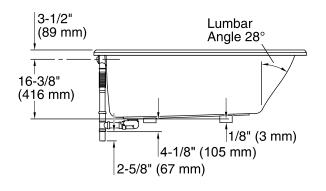


Sunward® 5.5' Bath **K-6346**



No change in measurements if connected with drain illustrated. (K-37382) Recommended faucet area





Technical Information

All product dimensions are nominal.	
Installation:	Drop-in
Drain location:	End
Basin area, bottom:	48-5/8" x 24-1/2" (1235 mm x 622 mm)
Basin area, top:	60" x 32-3/16" (1523 mm x 818 mm)
Minimum floor load:	34 lbs/ft² (166 kg/m²)
Water depth:	14-5/16" (364 mm)
Water capacity:	70 gal (265 L)
Template:	Drop-in, 1233384-7, not required, included

1-1/2" (38 mm) 20" (508 mm) 18-1/2" (470 mm) 1-1/2" Bath Drain

Notes

Measure your actual product for rough-in details. Install this product according to the installation instructions.

The hot water supply should be 70% of the capacity of the bath or greater. Installations will vary.

