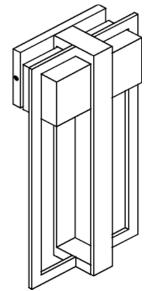
PARK HARBOR"



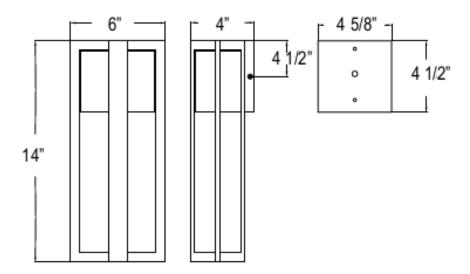
Shockoe

Exterior Lantern

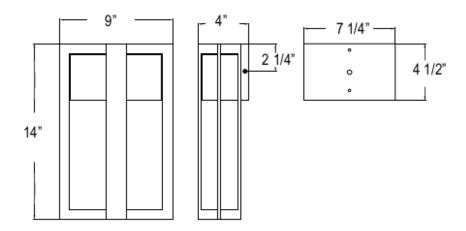
PHEL2200SLAT/CHBR PHEL2201SLAT/CHBR PHEL2202SLAT/CHBR

- Exterior Lanterns in Slate or Chocolate Bronze
- No special tools needed for assembly
- Wattage:

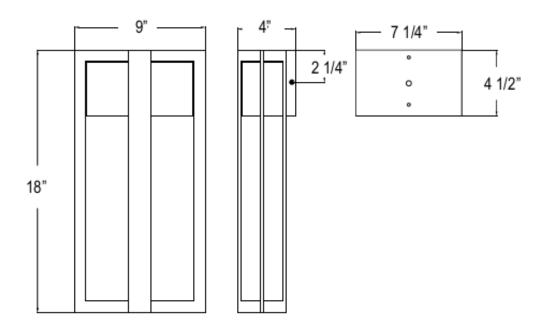
PHEL2200SLAT/CHBR: Uses Integrated 9W LED PHEL2201SLAT/CHBR: Uses Integrated 12W LED PHEL2202SLAT/CHBR: Uses Integrated 12W LED



PHEL2200SLAT/CHBR



PHEL2201SLAT/CHBR



PHEL2202SLAT/CHBR